

Elementary School Co-Curricular Activities Registration with "Amilia"

How to Register for the CCAs in "Amilia"

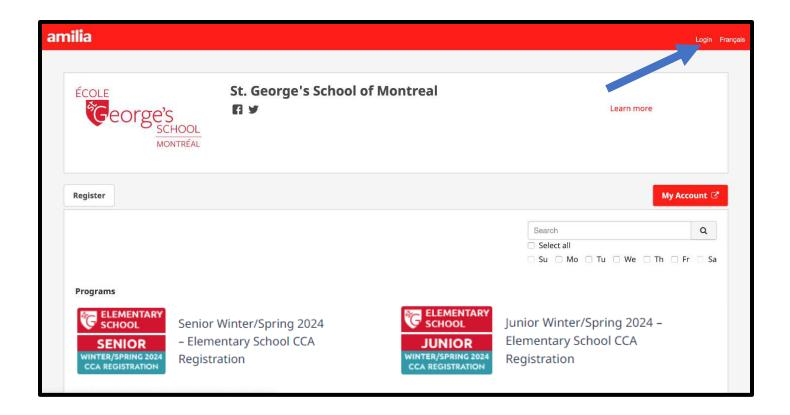
When the Amilia registration goes live, the links for the junior and senior registration on the webpage will be activated.

Please visit www.stgeorges.qc.ca/parents/cca-registration/ to access the registration:



Amilia Parent Account Creation FAQ (PDF)

FAQ How to Register for CCAS in Amilia (PDF)



Click login in the upper right corner and you will be invited either to login to the account you created previously or to create a new one.

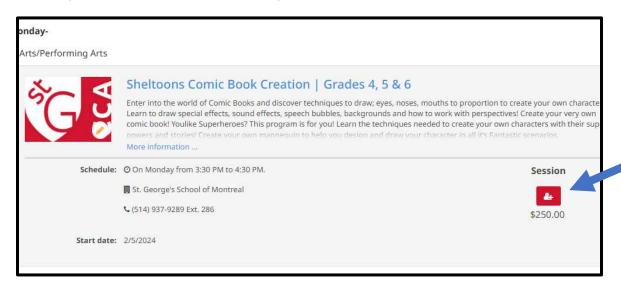
To learn how to create an account, please visit: www.stgeorges.qc.ca/parents/cca-registration/.

There is an FAQ showing how to create a parent account and add your child(ren) in order to register them.

After you have logged in, you will be able to browse through the CCA activities from the listings under the Senior or Junior Sessions.

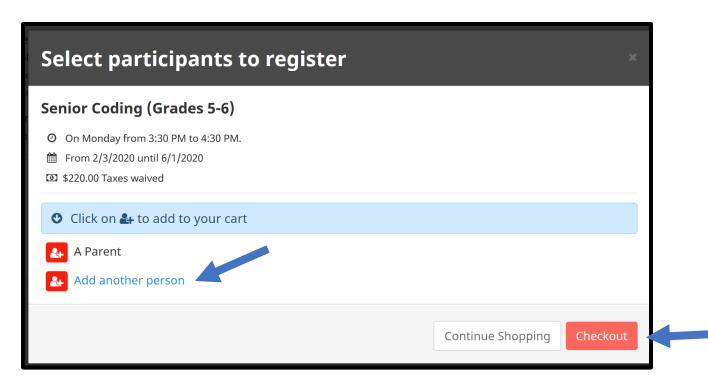
- Junior sessions open up at 10:00 a.m. for Kindergarten-Grade 3 CCAs
- Senior sessions open up at noon for Grades 4-6 CCAs.

When you wish to book an activity, click the red button under "Session" in the bottom right of the listing.



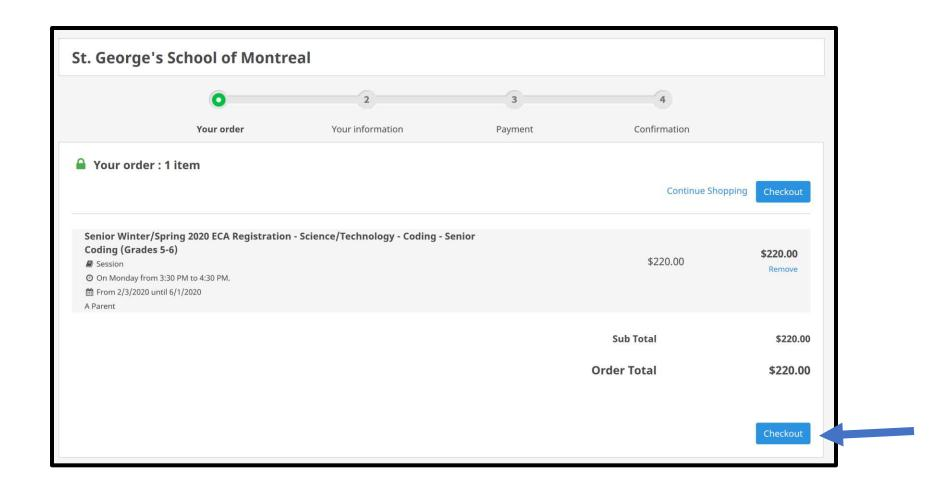
You will be asked to choose the name of the child you wish to register.

If you have not already added your child(ren), you should click "Add another person" to enter their details.



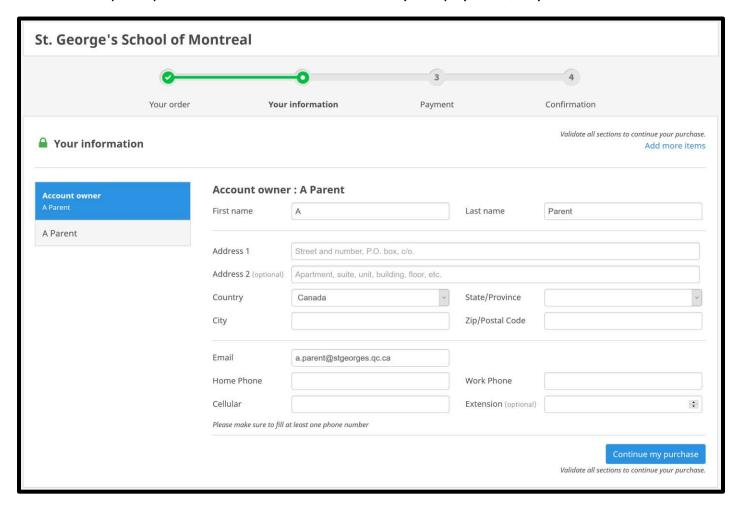
If you wish to book other activities, click "Continue Shopping".

If you wish to book and pay for your activity click "Checkout".

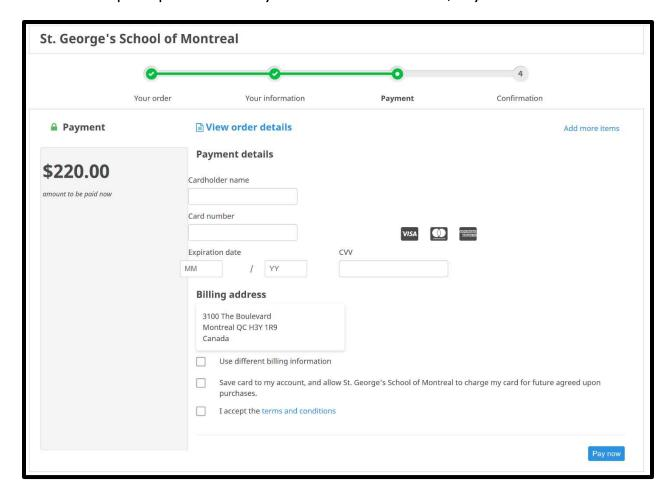


Click "Checkout" again after you have verified that the items you wished to book are properly entered in your order.

You will be prompted to fill in contact details for your payment, if you have not done so already:



You will be prompted to enter your credit card details, if you have not done so already.



Note: If you set up your account previously, a number of these steps may be shortened or eliminated.